



560 5th St. NW // Suite 305 // Grand Rapids, MI 49504 616.827.4270

www.bergmannpc.com



ORCHARD VIEW SCHOOL DISTRICT

CARDINAL ELEMENTARY CAFETERIA ACOUSTICAL TREATMENT

2310 MARQUETTE AVE MUSKEGON, MI 49442

2/15/2023

PROJECT CONTACT LIST

- OWNER:
 ORCHARD VIEW SCHOOLS
- MUSKEGON, MI - CONTACT:
- KAYLEIGH MACOMBER JACK TIMMER

ELECTRICAL ENGINEER:

- BERGMANN - 560 5TH ST NW, SUITE 305 GRAND RAPIDS, MI
- CONTACT: ANGELA ROBINSON - PHONE: 517.827.8726

- CONTACT: BUDDY HUYLER
- PHONE: 616.848.6969

MECHANICAL ENGINEER:

- ABILITY MEP LLC - 5210 WEST RIVER DR NE, SUITE C
- COMSTOCK PARK, MI
- CONTACT: CHRIS NOLAN - PHONE: 616.232.5817

DRAWING INDEX

G000 COVER SHEET

- A001 GENERAL NOTES AND LEGENDS

A421 INTERIOR ELEVATIONS

- AD101 FIRST FLOOR AND CEILING DEMOLITION PLANS A101 FIRST FLOOR AND CEILING PLANS
- A102 FIRST FLOOR ENLARGED CEILINGS PLANS A141 FIRST FLOOR FINISH PLAN
- 05 MECHANICAL
- M001 GENERAL MECHANICAL INFORMATION
- M101 FIRST FLOOR MECHANICAL PLANS

08 - ELECTRICAL E001 LEGEND

ED101 ELECTRICAL DEMOLITION PLAN E101 LIGHTING PLANS

CODE REVIEW

ACOUSTICAL TREATMENT, REVISED CEILINGS (INCLUDING LIGHTING AND MINOR MECHANICAL ADJUSTMENTS AS REQUIRED), PAINTING, AND OPTION FOR NEW FLOOR FINISH MATERIAL.

APPLICABLE BUILDING CODES

2015 MICHIGAN BUILDING CODE BUILDING CODE:

2015 MICHIGAN REHABILITATION CODE BUILDING CODE (MI FIRE SAFETY STATE RULES): NFPA 11-2012 MECHANICAL CODE: 2015 MICHIGAN MECHANICAL CODE **ELECTRICAL CODE:** 2015 NATIONAL ELECTRICAL CODE &

ACCESSIBILITY:

MICHIGAN PART 8 ELECTRICAL RULES BARRIER FREE - ICC / ANSI-117

NO CHANGE IN OCCUPANCY

BUILDING DATA

142,550 SQ FT TOTAL BUILDING AREA: TOTAL RENOVATION AREA: 4347 SQ FT CONSTRUCTION TYPE =

II-B NON-COMBUSTIBLE NON-SPRINKLERED **ALTERATIONS: LEVEL 1** (CHAPTER 7)

USE AND OCCUPANCY

BUILDING IS CLASSIFIED AS "E" EDUCATIONAL

AREAS OF RENOVATION ARE CLASSIFIED AS "A" ASSEMBLY MBC SECTION 303.3

INTERIOR FINISH

SECTION 803 INTERIOR FINISH AND TRIM: NON-SPRINKLERED TABLE 803.11 INTERIOR FINISHES AND TRIM SHALL MEET FLAME SPREAD, SMOKE DEVELOPED AND CLASS RATINGS AS REQUIRED FOR SPECIFIC USE AND AREA: A-2

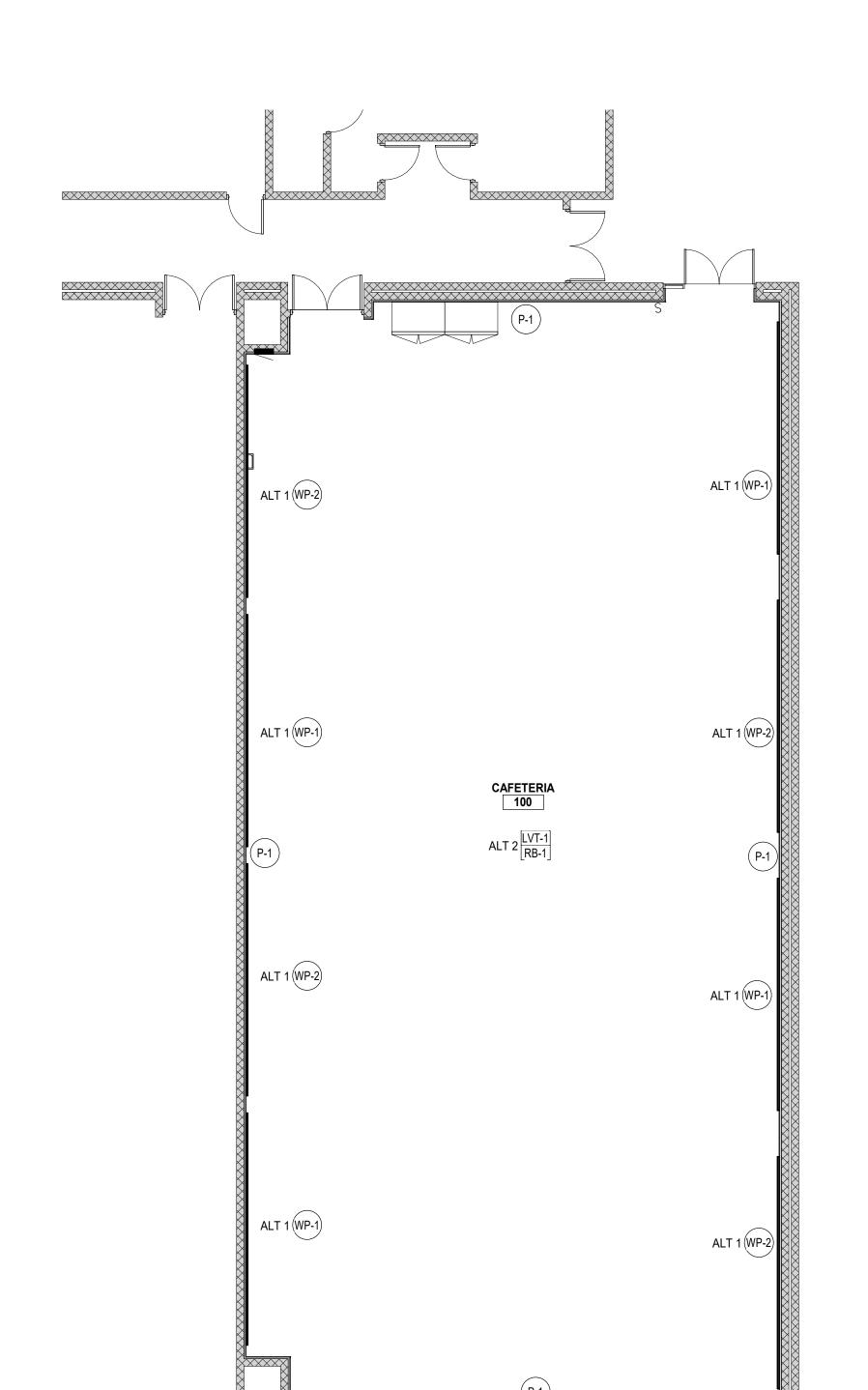
DATE DESCRIPTION **OWNER REVIEW** 1/24/2023 **BIDS** 1/31/2023 ADDENDUM #1 2/15/2023

PROJECT LOCATION MAP



G000

ROOM FINISH SCHEDULE WALLS ROOM **NUMBER ROOM NAME FLOOR** BASE NORTH SOUTH **EAST WEST** CEILING REMARKS 1ST FLOOR 100 CAFETERIA EX CEILING AT FLOOR AND ELEVATION BASE ARE 16'-0" TO BE PART OF PAINTED P-2 | ALTERNATE 2 |



GENERAL NOTES

- A. COMPLY WITH MANUFACTURER'S RECOMMENDATIONS FOR PREPARING AND INSTALLING FINISHES.
- B. PROTECT ADJACENT WORK BY SUITABLY COVERING DURING WORK.
- REMOVE ADHESIVE OR PAINT SPOTS FROM FINISHED FLOORS, WALLS, GLASS OR OTHER SURFACES. FINISHES TO MEET OR
- D. INSTALL MATERIALS USING MANUFACTURER'S APPROVED ADHESIVES AND METHODS, U.O.N.

EXCEED CODE REQUIREMENTS.

- E. FILL MINOR DRYWALL IRREGULARITIES WITH SPACKLING COMPOUND AND SAND TO A SMOOTH LEVEL SURFACE. EXERCISE CARE TO AVOID RAISING THE NAP OF PAPER
- F. DO NOT PERFORM PAINTING AND OTHER FINISHING WORK UNDER CONDITIONS UNSUITABLE FOR EXECUTION OF PAINTING WORK. AIR SHALL BE FREE FROM DUST AND DIRT TO PREVENT LODGING OF FOREIGN MATTER IN FRESH PAINT. FLOORS MUST BE BROOM CLEAN BEFORE PAINTING IS STARTED.
- G. PAINT DESIGNATIONS INDICATE COLOR ONLY, REFER TO SPECIFICATION FOR FINISH TYPE.
- H. EDGES OF PAINT ADJOINING OTHER COLORS OR MATERIALS TO BE SHARP AND CLEAN WITHOUT OVERLAP.
- I. EXAMINE SURFACES TO RECEIVE PAINT CAREFULLY FOR DEFECTS.
- DO NOT PROCEED WITH WORK UNTIL DEFECTS ARE CORRECTED.

 J. WHENEVER NECESSARY TO OBTAIN REQUIRED RESULTS, REFINISH AN ENTIRE WALL RATHER THAN SPOT FINISHING WHERE A PORTION
- OF THE FINISH HAS BEEN DAMAGED OR IS UNSATISFACTORY.

 K. PREPARE FLOOR SURFACES INCLUDING, BUT NOT LIMITED TO, THE
- A. PREPARE/PROPERLY REPAIR AND PATCH SUBFLOORS TO A SMOOTH AND LEVEL FINISH.B. FLASH PATCH AS REQUIRED, READY TO RECEIVE NEW FINISH.
- L. PROVIDE SELF LEVELING TROWELABLE UNDERLAYMENT WHERE REQUIRED TO OBTAIN FINISH MANUFACTURER'S REQUIRED SUBFLOOR CONDITION.
- M. INSTALL TILE PER THE TILE COUNCIL OF NORTH AMERICA'S INSTALLATION SPECIFICATIONS.
- N. PROVIDE THE REQUIRED TRANSITIONS BASED ON TYPES IDENTIFIED ON DRAWINGS AT EACH FINISH TRANSITION LOCATION
- O. CENTER FLOOR MATERIAL TRANSITIONS ON DOOR ABOVE.
- P. FINISHED FLOORS EXTEND INTO TOE SPACES, CLOSETS, DOOR REVEALS AND SIMILAR OPENINGS.
- Q. REFER TO REFLECTED CEILING PLANS FOR CEILING FINISHES.

FINISH SYMBOL LEGEND

FLOOR FINISH

XX#

WALL BASE FINISH

XX# FLOOR FINISH ONLY

(X#) GENERAL WALL FINISH

BERGMANN

ARCHITECTS ENGINEERS PLANNERS

560 5th St. NW Suite 305

Grand Rapids, MI 49504 www.bergmannpc.com

ORCHARD VIEW SCHOOL DISTRICT

CARDINAL ELEMENTARY CAFETERIA ACOUSTICAL TREATMENT

2310 MARQUETTE AVE MUSKEGON, MI 49442

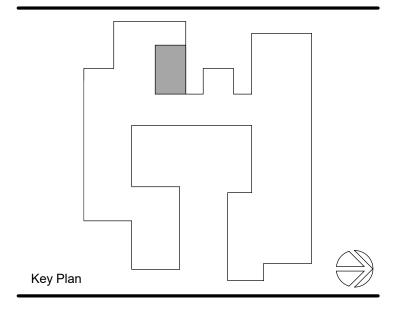
 Date Revised
 Description

 1/24/2023
 OWNER REVIEW

 1/31/2023
 BIDS

 2/7/2023
 PERMITS

 2/15/2023
 ADDENDUM #1



Copyright © Bergmann Associates, Architects, Engineers, Landscape Architects & Surveyors, D.P.C.

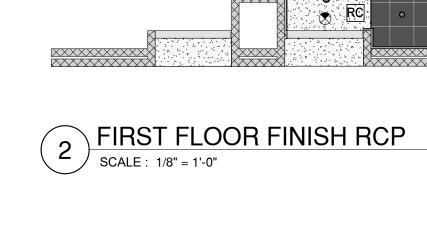
Project Manager	Discipline Lead
D HOLTROP	B HUYLER
Designer	Reviewer
E POST	R KEUNEKE
Date Issued	Project Number
2/15/2023	22013310A

Sheet Name

FIRST FLOOR FINISH PLAN

Drawing Number

A141



ACT-1

1 FIRST FLOOR FINISH PLAN SCALE: NTS