



560 5th St. NW // Suite 305 // Grand Rapids, MI 49504 616.827.4270

www.bergmannpc.com



# ORCHARD VIEW SCHOOL DISTRICT

EARLY ELEMENTARY KITCHEN AND SERVING RENOVATIONS

> 2820 MACARTHUR RD MUSKEGON, MI 49442

> > 2/17/2023

#### PROJECT CONTACT LIST

OWNER:
- ORCHARD VIEW SCHOOLS
- 35 S SHERIDAN DR

- CONTACT:

KAYLEIGH MACOMBER JACK TIMMER

### <u>ELECTRICAL ENGINEER:</u> - BERGMANN

- 560 5TH ST NW, SUITE 305 GRAND RAPIDS, MI

- CONTACT: ANGELA ROBINSON

- PHONE: 517.827.8726

### STRUCTURAL ENGINEER: - BERGMANN

- 560 5TH ST NW, SUITE 305 GRAND RAPIDS, MI

- CONTACT: KIRA TENNES - PHONE: 517.272.9835

- CONTACT: BUDDY HUYLER

- PHONE: 616.848.6969

# MECHANICAL ENGINEER: - ABILITY MEP LLC

- 5210 WEST RIVER DR NE, SUITE C

COMSTOCK PARK, MI - CONTACT: CHRIS NOLAN

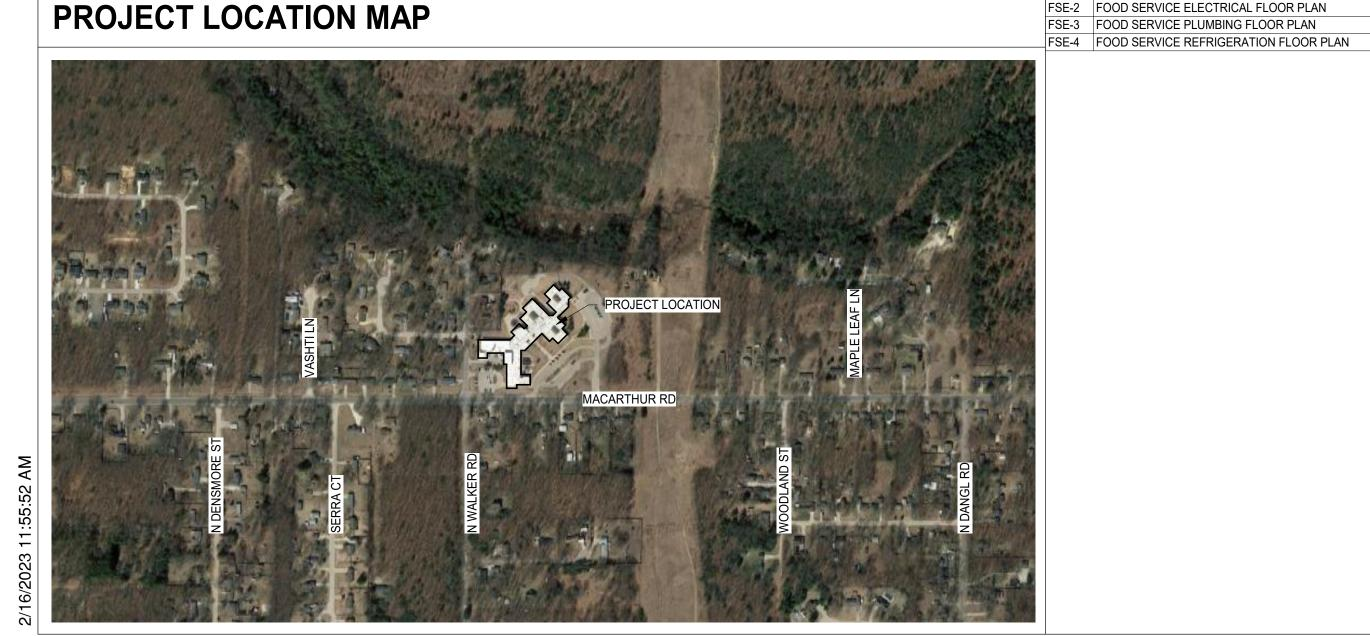
- PHONE: 616.232.5817

- 3113 W RIVER ROAD

- CONTACT: JIM RIEMENSCHNEIDER - PHONE: 616.454.4433

## FOOD SERVICE CONSULTANT: - JRA FOOD SERVICE CONSULTANTS

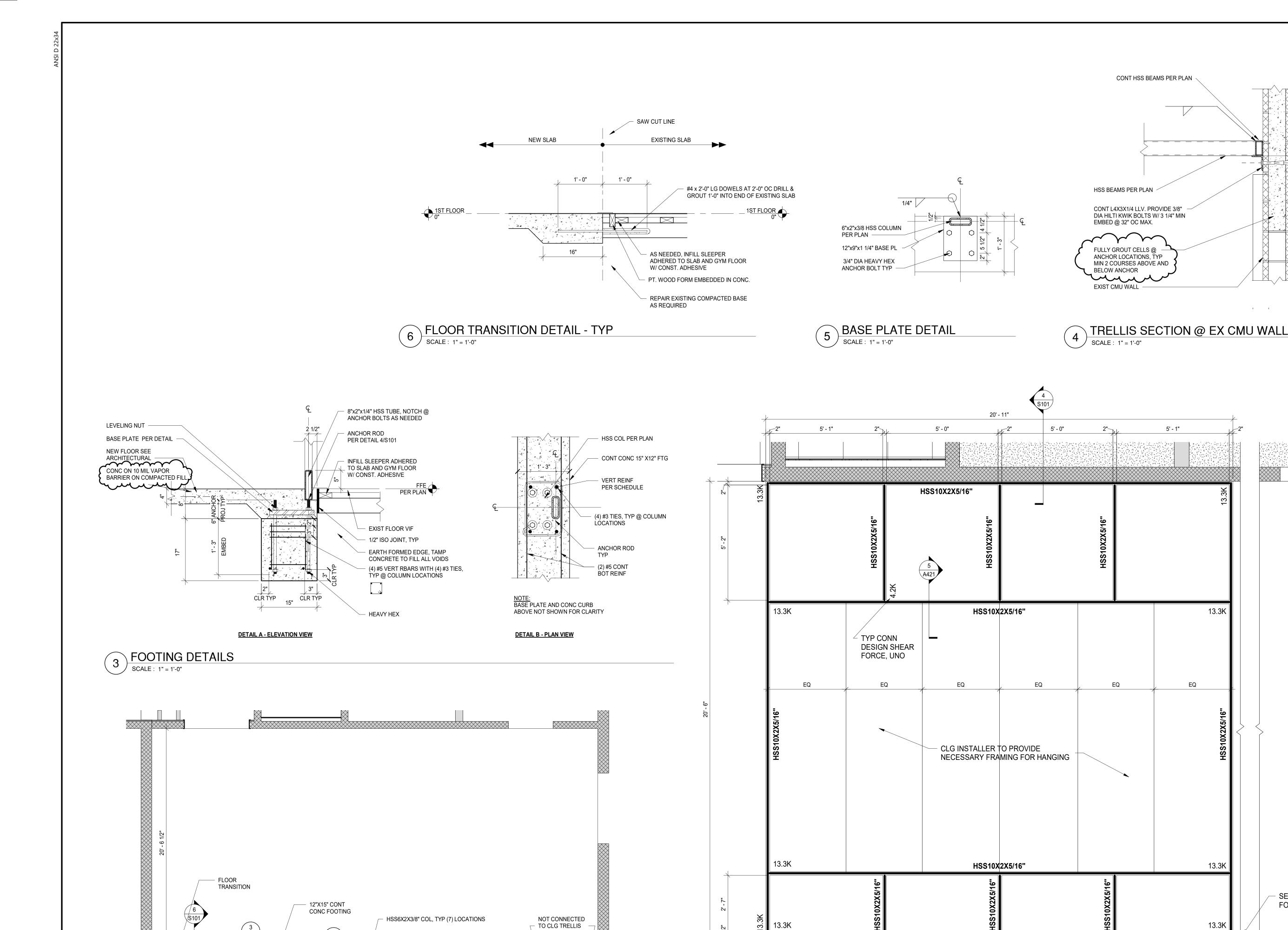
MUSKEGON, MI



00 - GE	NERAL					
G000	COVER SHEET					
G001	CODE COMPLIANCE & LIFE SAFETY PLANS					
03 - STI	RUCTURAL					
S001	STRUCTURAL GENERAL NOTES					
S101	STRUCTURAL DETAILS					
• .	1					
04 - AR	CHITECTURAL					
A001	GENERAL NOTES AND LEGENDS					
A002	GENERAL REQUIREMENTS					
AD101	FIRST FLOOR AND CEILING DEMOLITION PLANS					
A101	FIRST FLOOR AND CEILING PLANS					
A141	FIRST FLOOR FINISH PLAN					
A421	INTERIOR ELEVATIONS AND DETAILS					
06 - PLI	JMBING					
P001	GENERAL PLUMBING INFORMATION					
P101	PLUMBING PLANS					
E001	LEGEND					
E001 E002	LEGEND SPECIFICATIONS					
E001 E002 ED101	LEGEND SPECIFICATIONS FIRST FLOOR PLAN - ELECTRICAL DEMOLITION					
ED101 E101	LEGEND SPECIFICATIONS FIRST FLOOR PLAN - ELECTRICAL DEMOLITION FIRST FLOOR PLAN - POWER					
E001 E002 ED101 E101 E201	LEGEND SPECIFICATIONS FIRST FLOOR PLAN - ELECTRICAL DEMOLITION FIRST FLOOR PLAN - POWER FIRST FLOOR PLAN - LIGHTING					
E001 E002 ED101	LEGEND SPECIFICATIONS FIRST FLOOR PLAN - ELECTRICAL DEMOLITION FIRST FLOOR PLAN - POWER					
E001 E002 ED101 E101 E201 E801	LEGEND SPECIFICATIONS FIRST FLOOR PLAN - ELECTRICAL DEMOLITION FIRST FLOOR PLAN - POWER FIRST FLOOR PLAN - LIGHTING SCHEDULES					
E001 E002 ED101 E101 E201 E801	LEGEND SPECIFICATIONS FIRST FLOOR PLAN - ELECTRICAL DEMOLITION FIRST FLOOR PLAN - POWER FIRST FLOOR PLAN - LIGHTING SCHEDULES OD SERVICE (REFERENCE ONLY)					
E001 E002 ED101 E101 E201 E801 11 - FO FSE-1	LEGEND SPECIFICATIONS FIRST FLOOR PLAN - ELECTRICAL DEMOLITION FIRST FLOOR PLAN - POWER FIRST FLOOR PLAN - LIGHTING SCHEDULES  OD SERVICE (REFERENCE ONLY) FOOD SERVICE EQUIPMENT FLOOR PLAN					
E001 E002 ED101 E101 E201 E801	LEGEND SPECIFICATIONS FIRST FLOOR PLAN - ELECTRICAL DEMOLITION FIRST FLOOR PLAN - POWER FIRST FLOOR PLAN - LIGHTING SCHEDULES OD SERVICE (REFERENCE ONLY)					

DESCRIPTION DATE 1/24/2023 **OWNER REVIEW** 1/31/2023 ADDENDUM #1 2/15/2023 2/17/2023 ADDENDUM #2

**G000** 



4' - 11"

5' - 1" 5' - 2"

PARTIAL STRUCTURAL FOUNDATION PLAN

2 PARTIAL S SCALE: 1/4" = 1'-0" 31' - 10"



560 5th St. NW Suite 305 Grand Rapids, MI 49504

BO STEEL EL= 10' - 0"

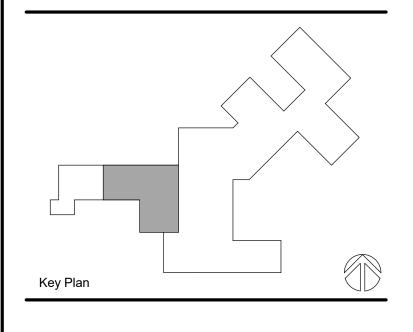
> Grand Rapids, MI 49504 www.bergmannpc.com

# ORCHARD VIEW SCHOOL DISTRICT

# EARLY ELEMENTARY KITCHEN AND SERVING RENOVATIONS

2820 MACARTHUR RD MUSKEGON, MI

Date Revised	Description
1/24/2023	OWNER REVIEW
1/31/2023	BIDS
2/7/2023	PERMITS
2/15/2023	ADDENDUM #1
2/17/2023	ADDENDUM #2



Copyright © Bergmann Associates, Architects, Engineers, Landscape Architects & Surveyors, D.P.C.

Project Manager	Discipline Lead
D HOLTROP	K TENNES
Designer	Reviewer
A ALSWAITI	R KEUNEKE
Date Issued	Project Number
2/17/2023	22013309A

Sheet Name

SEE FOUNDATION PLAN

HSS2X2X5/16"

FOR DISTANCE

HSS10X2X5/16"

STRUCTURAL FRAMING NOTES:

1. ALL BOTTOM OF STEEL ELEVATIONS TO BE AT 10-0" ABOVE FINISHED FLOOR ELEVATION (0'-0") U.N.O.

2. SHEAR FORCE VALUES SHOWN REPRESENT THE CONTROLLING LRFD COMBINATIONS.

STRUCTURAL FRAMING PLAN

SCALE: 1/2" = 1'-0"

STRUCTURAL DETAILS

Drawing Number

**S101** 

#### **CEILING LEGEND**

NOTE: SEE OTHER DISCIPLINE DRAWINGS (E.G. MECHANICAL, PLUMBING AND ELECTRICAL DRAWINGS) FOR ASSOCIATED SYSTEMS AND INFORMATION ABOUT SYMBOLS NOT INDICATED IN THIS LEGEND.

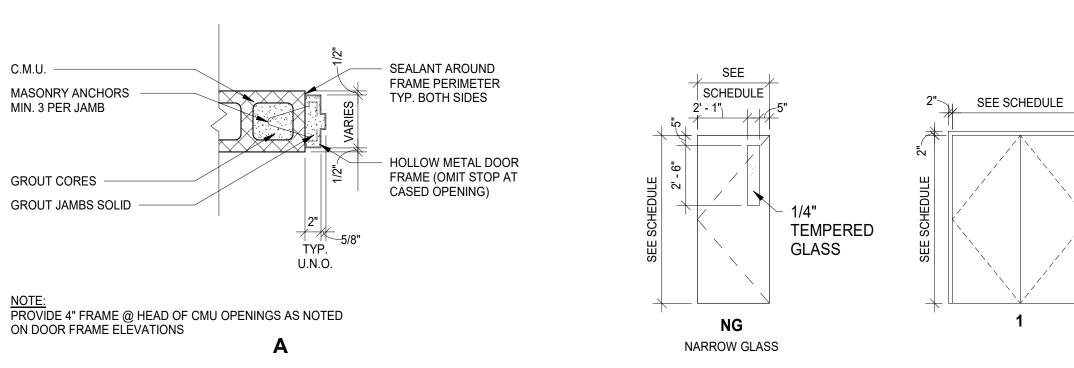


GYPSUM BOARD CEILING/SOFFIT



					Ι	DOOR SCHE	DULE					
DOOR				FRAME			GENERAL					
DOOR#	WIDTH	HEIGHT	THK.	TYPE	MAT-FIN	ТУРЕ	MAT-FIN	DETAIL	HDWR	RATING	REMARKS	DOOR#
New Construction				-		-						
1ST FLOOR 101	5' - 6"	7' - 0"	1 3/4"	NG	WD - ST	1	HM - PT	A	01		VERIFY OPENING IN FIELD	101

DOOR - TYPES



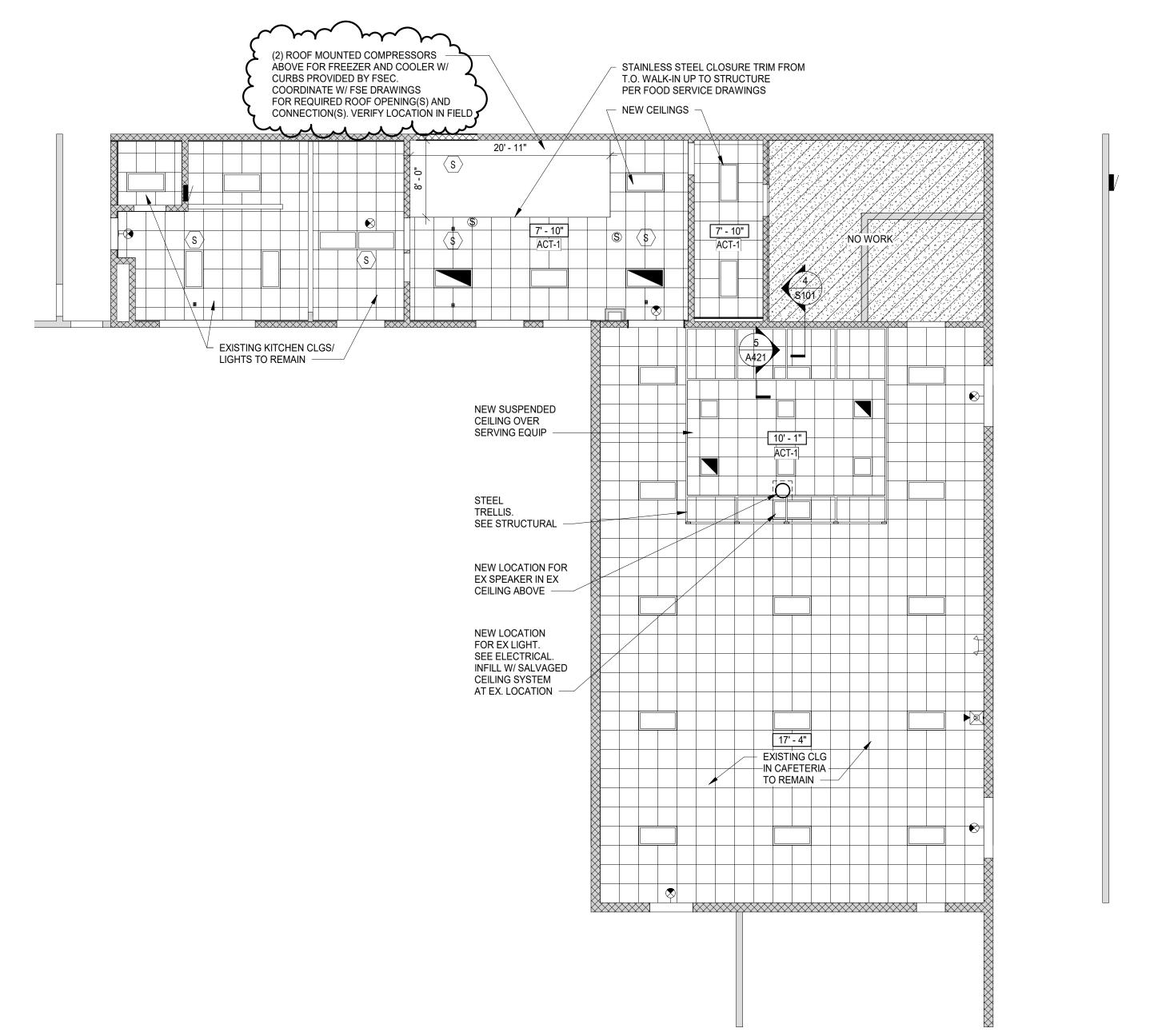
JAMB DETAILS (HEAD DETAIL SIM.)

**GENERAL NOTES** 

- A. REFER TO A140 SERIES DRAWINGS FOR BASIS OF DESIGN, FINISH PLANS, SCHEDULES, AND DETAILS.
- B. REFER TO FSE SERIES DRAWINGS FOR FOOD SERVICE EQUIPMENT PLANS AND SCHEDULES.

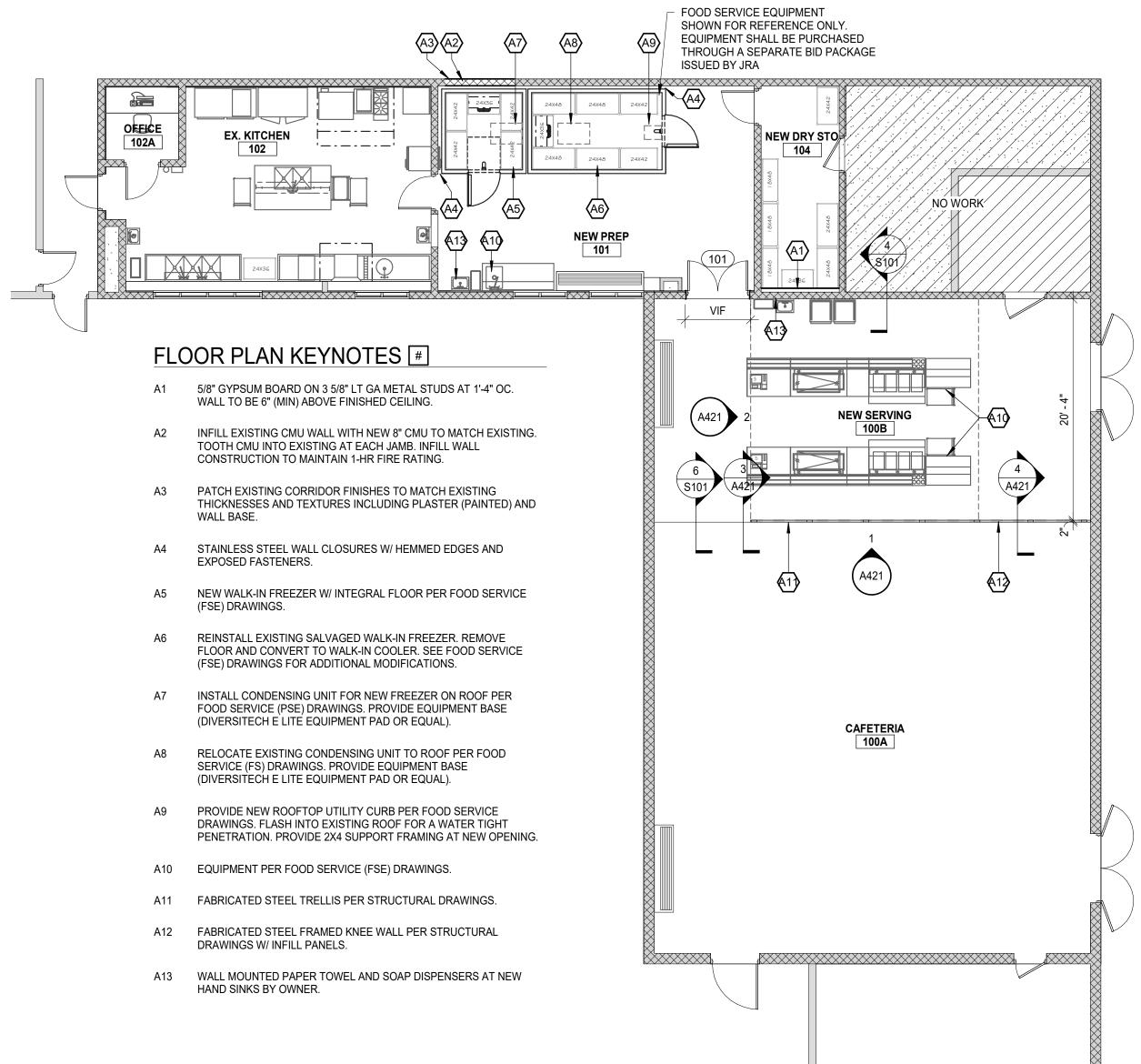
#### **DOORS & HARDWARE NOTES**

- A. HOLLOW METAL FRAME: HEAVY-DUTY ANSI/SDI A250.8. LEVEL 2. ANSI/SDI A250.4, LEVEL B, FULL PROFILE WELDED. ACCEPTABLE MANUFACTURERS - CECO DOOR, CURRIES COMPANY, REPUBLIC DOORS AND FRAMES, AND STEELCRAFT.
- B. FLUSH WOOD DOORS: SOLID-CORE FIVE-PLY FLUSH WOOD VENEER-FACED DOORS FOR TRANSPARENT FINISH. PERFORMANCE GRADE -ANSI/WDMA I.S. EXTRA HEAVY DUTY. FACES - PLAIN SLICED RED OAK, CENTER-BALANCE MATCH. FINISH - FACTORY FINISH STAIN TO MATCH EXISTING DOORS. ACCEPTABLE MANUFACTURERS - EGGERS INDUSTRIES, OSHKOSH DOOR COMPANY, AND VT INDUSTRIES.
- C. HARDWARE
- a. MORTISE LOCKS SCHLAGE L9000, NO SUBSTITUTE. b. CYLINDERS - CORBIN-RUSSWIN, NO SUBSTITUTE.
- c. ALL CYLINDERS/CORES AND KEYING SHALL BE PURCHASED THROUGH ARCHITECTURAL HARDWARE COMPANY, MUSKEGON, MI AND INCLUDED IN BASE BID.
- d. KEYING MASTER KEYING SYSTEM AS DIRECTED BY OWNER. e. KEYS - IDENTIFICATION AS DIRECTED BY OWNER.
- D. HARDWARE SET 01
- a. (6) HINGES 5BB1HW 4.5 X 4.5 FINISH 652 MFR IVE b. (1) CONST LATCHING BOLT - FB51P - FINISH 630 - MFR IVE
- c. (1) DUST PROOF STRIKE DP2 FINISH 626 MFR IVE d. (1) CLASSROOM LOCK - L9070L 17A - FINISH 626 - MRF SCH e. (1) MORTISE CYLINDER - KEYED TO EXISTING SYSTEM -
- COORDINATE W/OWNER FINISH 626 MRF C-R f. (1) OH STOP & HOLDER - 100HP - FINISH 630 - MRF GLY
- g. (1) SURFACE CLOSER 4040XP RW/PA PULL SIDE FINISH 689 -
- h. (2) KICKPLATE 8400 10" X 1" LDW B-CS FINISH 630 MFR IVE
- i. (1) WALL STOP/HOLDER WS40 FINISH 626 MFR IVE j. (2) SILENCER - SR65 - FINISH GRY - MFR IVE



FIRST FLOOR REFLECTED CEILING PLAN

2) SCALE: 1/8" = 1'-0"



DOOR - FRAME TYPES

BERGMANN ARCHITECTS ENGINEERS PLANNERS

560 5th St. NW Grand Rapids, MI 49504

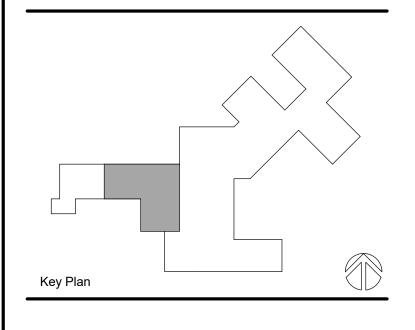
www.bergmannpc.com

# **ORCHARD VIEW SCHOOL DISTRICT**

# **EARLY ELEMENTARY** KITCHEN AND **SERVING RENOVATIONS**

2820 MACARTHUR RD MUSKEGON, MI

Date Revised	Description			
4/04/0000	OMMED DEVIEW			
1/24/2023	OWNER REVIEW			
1/31/2023	BIDS			
2/7/2023	PERMITS			
2/15/2023	ADDENDUM #1			
2/17/2023	ADDENDUM #2			



Copyright © Bergmann Associates, Architects, Engineers, Landscape Architects & Surveyors, D.P.C.

Project Manager	Discipline Lead				
D HOLTROP	B HUYLER				
Designer	Reviewer				
E POST	R KEUNEKE				
Date Issued	Project Number				
2/17/2023	22013309A				

Sheet Name

FIRST FLOOR AND CEILING **PLANS** 

**Drawing Number** 

FIRST FLOOR PLAN SCALE: 1/8" = 1'-0"